



D3 Digital Positioner

Product Information











D3 Digital Positioner

General

The D3 is a digital valve positioner with exceptional features and benefits.

It's very simple to use and operate due to a large graphic display where all information is presented. Configuration is simply done from five large push buttons.

The zero bleed pneumatic relay offers savings due to very low air consumption.

Optional plug in modules offers limit switches, both mechanical, proximity and P+F inductive, 4-20 mA feedback and alarm with output function.

Communication via HART, Profibus PA or Foundation Fieldbus is possible. For the HART version of D3, a free of charge PC configurator is available.

IP66/NEMA 4X, 7 & 9

The strong, die-cast housing is treated with a powder epoxy, protecting the unit from corrosion and mechanical damage.

Additionally, the uniquely designed strut on the cover protects the graphic display.

The screw terminals for the electrical connection are located in an isolated and sealed housing to help protect the electronics if moisture should intrude the conduit.

Easy installation

Installation is simple and quick with split spindle design, a friction coupling for the feedback sensor and the great variety of mounting kits available from inventory to fit most actuators found on the market. The D3 is not orientation sensitive and mounts on both rotary and linear actuators.

A. Linear



B. Rotary











Versions/Options

D3 Intrinsically Safe

The D3 is available in an intrinsically safe version for installation in hazardous areas. It features the same easy to use user interface for local configuration as D3. Communication with HART® or Profibus PA is possible. It features all benefits and options similar to the Standard D3 positioner, gauge block, local graphic LCD display and feedback option etc.

D3 Explosion Proof

The digital positioner D3 is available in explosion proof enclosure. It features the same easy to use user interface for local configuration as D3. Communication via HART®, Profibus PA or Foundation Fieldbus is possible.

Further features are gauge ports, local graphic LCD display.

D3 Remote Mounted

The D3 with remote mount is suitable for installations in severe applications e.g. heavy vibrations, high or low temperature corrosive environment, difficult of access.

A flat or dome style indicator can be fitted on the feedback box installed on the actuator. Max recommended distance between D3 and remote unit is 5 m.

D3 270°

D3 up to 270° for extended travel range. All PMV D3 versions are available with a 270° option.

Feedback + Alarm plug in module

Optional plug in feedback modules offer limit switch function; select between mechanical or proximity SPDT switches or P+F inductive sensors. A 4-20 mA position feedback sensor is available as well as an alarm function for deviation, limit and temperature.



Fail Freeze

This special version offers the unique feature of upon loss of input signal the D3 will fail in last position, a function that is highly valued for dampers or other critical applications.

Pressure sensors

Optional on-board pressure sensors and D3 offers you possibility to utilize the full power of ValveSight software from Flowserve.







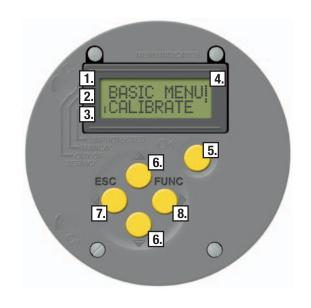


UI - User Interface

A large graphic display and five keys make D3 simple to operate. All information is presented clearly in text form in the display. The display itself is visible with cover installed. The menu position indicator shows you how far you are in the menu structure.

There are no LEDs, cryptic codes or other non-understandable messages on the display.

During calibration and initialization, D3 walks you thru a guide where you set actuator type and function, all you do is to select the proper setting, then simply press OK. D3 will now autocalibrate itself for optimal function.



- 1. Out of Service Cancels setpoint and allows changes to positioner parameters.
- 2. Manual Allows for manual selection of setpoint or jog of the valve.
- 3. Unprotected The positioner is not write protected. All settings can be overwritten.
- 4. **Heading Position** Indicates the position of shown heading within a level.
- 5. **0k** Confirms choices or changes of parameters. Performs as an "enter" key.

- 6. Up and Down buttons To scroll menus, enter values and operate the valve in manual mode.
- 7. Esc Escapes the menu level without any unconfirmed changes.
- 8. Func Used to select a heading or function. Press the FUNC-key to enable editing of parameters.

















PC Configurator

A PC configurator is available to connect your D3 with a PC. All you need is a HART® modem and a D3 with HART® option. This PC configurator is available free of charge.

Communication

D3 is available with HART®, Profibus PA and Foundation Fieldbus protocol for bi-directional communication, enabling remote configuration and installation from PC or a handheld communicator. Drivers are available for AMS software.

ValveSight

PMV D3 digital positioner with optional on board pressure sensors and ValveSight software offers you a powerfull tool for control valve diagnostics.

A glance at the dasboard provides you with full understanding of your asset health status and possible upcomming issues.

It is based on open standards from the FDT group presents it data in a unique Graphical User Interface.







ValveSight Is Unique.

Open standards

ValveSight is based on open standards for integration and interoperability from the FDT Group, so you can rest assured that it will work with any FDT/DTM-compliant host or asset management solution.

In addition, ValveSight has also been exhaustively tested with major host providers so you can be confident that it will work for you.

Finally, ValveSight has been designed to work over a variety of protocols and has received independent certification from the relative standards associations for each.

Retrofittable

Using the Flowserve D3 digital positioner and our enormous selection of mounting brackets and hardware, the D3 with ValveSight can retrofit to almost any application you have.

Unique Graphical User Interface (GUI)

ValveSight allows users at all levels of experience or technical sophistication to be able to use the solution – no matter what kind of control valve is being used.

ValveSight uses a dashboard-like interface that does not require the user to navigate alarms to understand the health of the device. It has been specially designed to communicate complex information simply and quickly.





Powerful, but Easy to Use.

ValveSight was designed with operators in mind. The graphical user interface offers these features:

- An intuitive navigation between functions
- · Easily understandable names for views and parameters
- · Online self-contained help functions and manuals to speed up the maintenance and repair process
- · A common look and feel between different types of control valves and systems

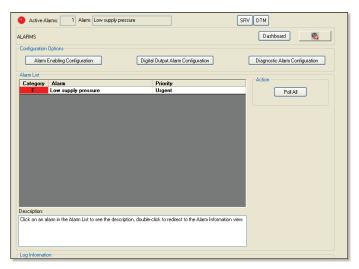
Thanks to ValveSight's color-coded health status, you can check the four key health parameters in one easy glance at the main dashboard: Green = normal; Yellow = warning; Red = alarm. Plus, on the yellow bar, you'll find several stages, or degrees, upon which the warning and alarm reports are based.



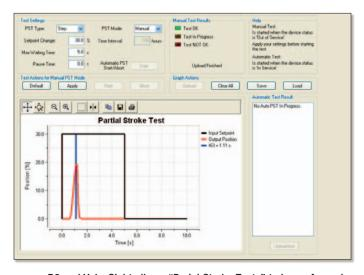


Active Alarms: 1 Alarm: Deviation HART Tag: D3HART_1 SRV DTM Alarms Diagnostics Calibration Configuration DASHBOARD **&** DTM Mode Local Override Mode Automatic Mode 50,7% 11,4% Out of Service = 90 = 60 = 30 = 0 = -30 Info Info 21,5°C Info 39,3%

A glance at the dashboard gives all necessary information.



Alarms are clearly indicated.

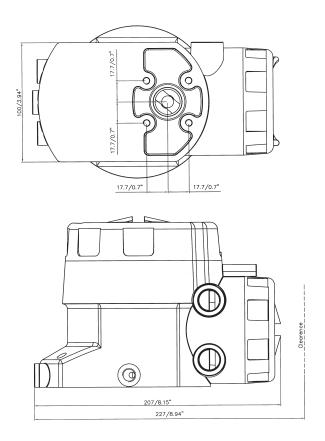


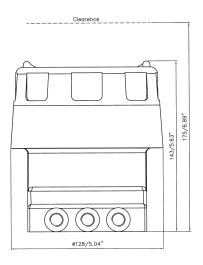
D3 and ValveSight allows "Parial Stroke Tests" to be performed and recorded.

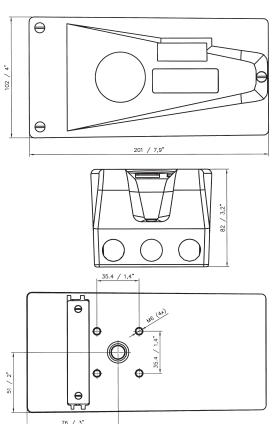
ValveSight Is Compatible with Most Hosts.



Dimensional Drawings











D3 Digital Positioner

•						
Rotation angle	Min. 30° max. 100°, optional 270°					
Stroke	5-130 mm (0.2" to 5.1")					
Input signal	4–20 mA					
Air supply	2–7 bar (30–105 Psi) Free from oil, water δ moisture, filtered to min. 30 micron.					
Air delivery	350 nl/min (12 scfm)					
Air consumption	<0.3 nl/min (0.01 scfm)					
Air connections	1/4" G or NPT					
Cable entry	3 x M20 x 1.5 or 1/2" NPT					
Electrical connections	Screw terminals 2.5 mm²/AWG14					
Linearity	<1%					
Repeatability	<0.5%					
Hysteresis	<0.4%					
Dead band	0,2–10% adjustable					
Display	Graphic, view area 15 x 41 mm (0.6 x 1.6")					
UI	5 push buttons					
Processor	16 bit, M 16C					
CE directives	93/68EEC, 89/336/EEC, 92/31/EEC					
EMC	EN 50 081-2, EN 50 082-2					
Voltage drop	8 V (400 Ohm) non-Hart, 9,4 V (470) Ohm Hart					
Vibrations	<1% up to 10g at frequency 10-500 Hz					
Enclosure	IP66/ NEMA 4X					
Material	Die-cast aluminium, A2/A4 fasteners					
Surface treatment	Powder epoxy					
Temperature range	-30°C to +80°C (-22°F to +176°F)					
Weight	D3X, 1.4 kg (3 lbs) – D3E, 3 kg (6.6 lbs)					
Mounting position	Any					

Optional plug in module

Mechanical Switches								
Туре	SPDT							
Size	Sub Sub miniature							
Rating	100 mA/ 30 V DC/ 42 V AC							
Namur Sensors								
Туре	Proximity DIN 19234 NAMUR							
Load Current	$1 \text{ mA} \leq I_L \geq 3 \text{ mA}$							
Voltage range	5–25 V DC							
Hysteresis	0,2%							
Temp	-20°C to +85°C (-4°F to +185°F)							
Proximity Switches								
Туре	SPDT							
Rating	100 mA/ 30 V DC/ 42 V AC							
Operating time	0,7 ms							
Breakdown voltage	200 V DC							
Contact resistance	0,1Ω							
Mechanical/electrical lifte	> 50x10 ⁶ operations							
4–20 mA Transmitter								
Supply	13-28 V DC							
Output	4–20 mA							
Resolution	0,1%							
Linearity full span	+/- 0,5%							
Output current limit	30 mA DC							
Load impedance	800Ω @ 24 V DC							
Alarmoutput								
Alarm output	Transistor Ri 1KΩ							
Alarm Supply Voltage	8–28 V							









D3 Series Coding

Model no

D3X Digital positioner with display and indicator, General purpose D3I Digital positioner with display and indicator, Intrinsically safe ATEX D3E Digital positioner with display, no indicator, Explosion proof ATEX, CSA/FM

Digital positioner with display, Explosion proof ATEX, CSA/FM, Direct mount to Flowact D3F

Connections

1/4" G air, 3 pcs M20 x 1,5 ectrical 1/4" NPT air, 1/2" NPT electrical N 1/4" NPT air, M20 x 1,5 electrical

Surface treatment

Powder epoxy

Stainless Steel enclosure (only for D3E & D3F)

Function

S Single acting

Single acting, Fail Freeze

Ρ Single acting, Fail freeze remote mounted

M Single acting, remote mounted

Double acting acting D

Κ Double acting Fail Freeze function Double acting Fail freeze remote mounted O Double acting Remote mounted

Spindle

23 Rotary VDI/VDE 3845 39 D type for linear & NAF Double D type and adaptor 09

Cover and Indicator (No indicator on D3E, D3F) PVA

Black PMV, 90 deg, Arrow indicator

PVB Black, Extended travel, 270 deg Arrow indicator

Sensors/Temperature/seals

No pressure sensors, NBR -30 to +80°C On Board pressure sensors, NBR -30 to +80°C

Input signal/Protocoll

4-20 mA 5 HART, 4-20 mA Р Profibus PA

Foundation Fieldbus (Not for D3I)

Feedback option

No feedback option Χ

Т 4-20 mA transmitter only + Alarm S* Limit switches MEC + 4-20 mA + Alarm Ν* Limit sensors NAM + 4-20 mA + Alarm Р* Limit switches PXY + 4-20 mA + Alarm 4* Slot type Namur sensor, P+F SJ2 S1N + Alarm Slot type Namur sensor, P+F SJ2 SN + Alarm 5* 6* Slot type Namur sensor, P+F SJ2N + Alarm

Acessories

M Gauge block (For D3X, D3I only, built in on D3E, D3F)

D 3			U	-							-	Z			
-----	--	--	---	---	--	--	--	--	--	--	---	---	--	--	--

^{*} Not for D3E, D3F



